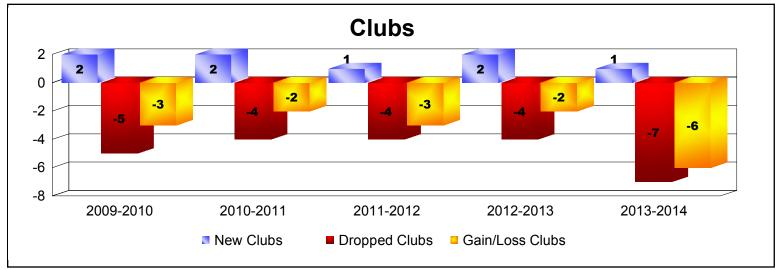
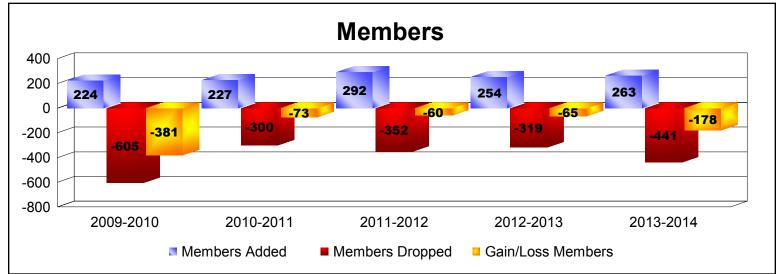
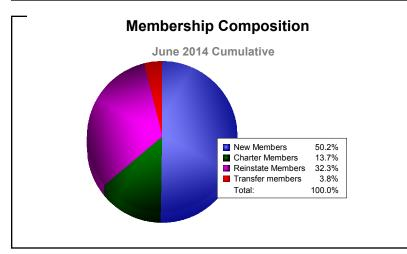
District 4 L3

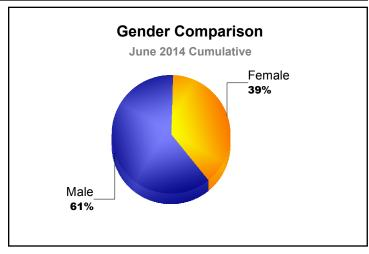
As of June 2014 Cumulative

Year	New Clubs	Dropped Clubs	Gain/ Loss Clubs	New Members	Charter Members	Reinstate Members	Transfer Members	Total Member Added	Total Members Dropped	Gain/ Loss Members
2009-2010	2	-5	-3	155	48	18	3	224	-605	-381
2010-2011	2	-4	-2	166	41	14	6	227	-300	-73
2011-2012	1	-4	-3	217	23	45	7	292	-352	-60
2012-2013	2	-4	-2	147	92	6	9	254	-319	-65
2013-2014	1	-7	-6	132	36	85	10	263	-441	-178
Average	2	-5	-3	163	48	34	7	252	-403	-151









MBR0065 Page 1 of 1 9/2/2014 12:28:20PM